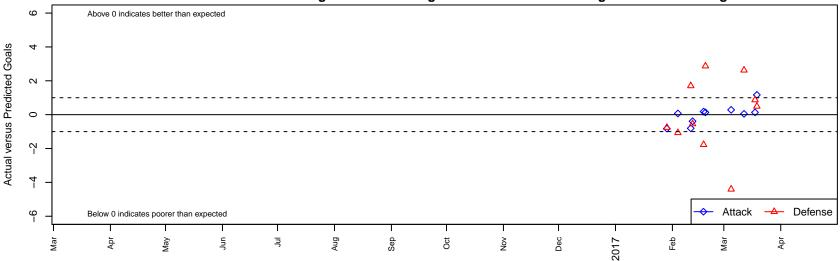
## 4H Hurricanes G01

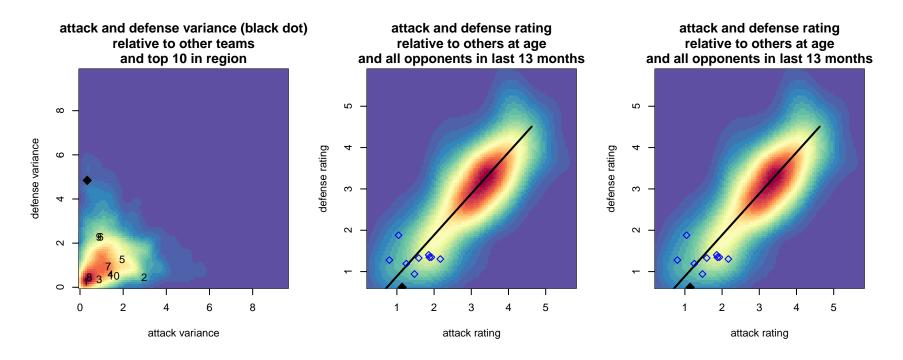
alt names used:

, OR

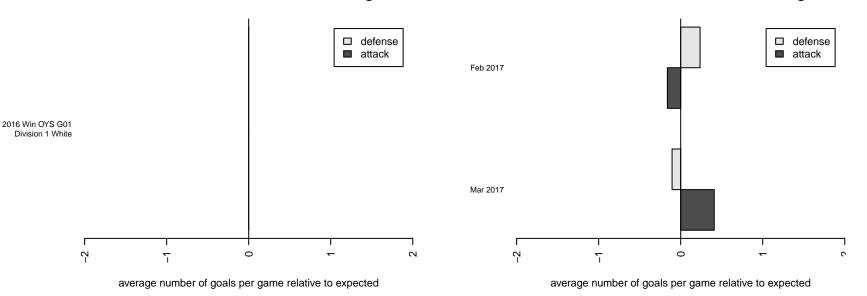
G01 total strength=1054 attack=3.13 defense=1.86 spr league = Win OYS G01 Div 1 White Venues played: 2016 Win OYS G01 Division 1 White



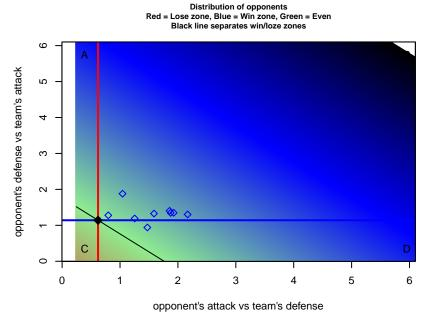




## Performance relative to 13 month average



Performance relative to 13 month average



lot. A=Neither has attack advantage, B=Opponent has both attack and defense advantage, C=Opponent has both attack and defense disadvantage, D=Both have

date	home		away		venue	pred.home	pred.away
2017-03-19	PCU Red 2 G01	4	4H Hurricanes G01	2	2016 Win OYS G01 Division 1 White	4.49	0.83
2017-03-18	Washington Timbers White 1 G01	3	4H Hurricanes G01	1	2016 Win OYS G01 Division 1 White	3.87	0.87
2017-03-12	4H Hurricanes G01	1	PCU Black G01	0	2016 Win OYS G01 Division 1 White	0.95	2.62
2017-03-05	Eastside Timbers Black G01	8	4H Hurricanes G01	1	2016 Win OYS G01 Division 1 White	3.59	0.72
2017-02-19	4H Hurricanes G01	1	Washington Timbers White 1 G01	1	2016 Win OYS G01 Division 1 White	0.87	3.87
2017-02-18	4H Hurricanes G01	1	Crossfire OR CUSC Black Eruption G01	4	2016 Win OYS G01 Division 1 White	0.82	2.23
2017-02-12	Crossfire OR Blue III G01	2	4H Hurricanes G01	0	2016 Win OYS G01 Division 1 White	1.45	0.39
2017-02-11	Pacific FC Force G01	2	4H Hurricanes G01	0	2016 Win OYS G01 Division 1 White	3.70	0.81
2017-02-04	4H Hurricanes G01	1	HSC GPS Oregon G01	3	2016 Win OYS G01 Division 1 White	0.93	1.93
2017-01-29	4H Hurricanes G01	0	TFA Willamette G01	2	2016 Win OYS G01 Division 1 White	0.82	1.24